

a quarterly report on single family residential real estate activity



Q2 EASTSIDE quarter in review



EASTSIDE SOUTH (S of I-90)

median price



MERCER ISLAND

median price



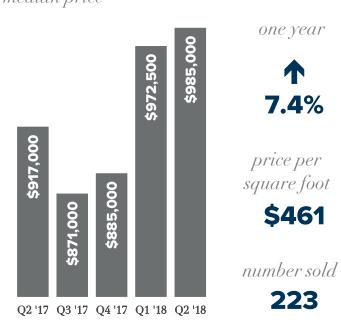
WEST BELLEVUE (W OF 1-405)

median price



EAST BELLEVUE (E of I-405)

median price



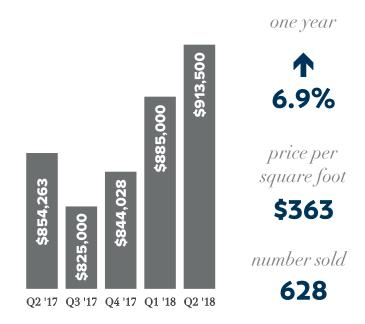
© Copyright 2011-2018 Windermere Real Estate/Mercer Island. Information and statistics derived from Northwest Multiple Listing Service.

Q2 EASTSIDE quarter in review



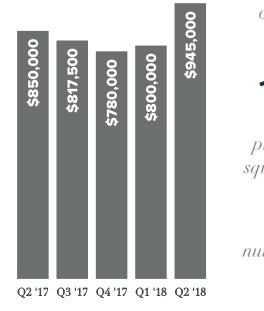
EAST OF LAKE SAMMAMISH

median price



REDMOND

median price



one year



price per square foot

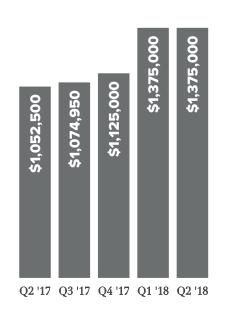
\$368

number sold

164

KIRKLAND

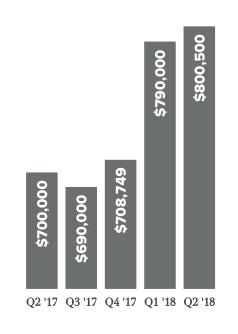
median price





JUANITA & WOODINVILLE

median price



one year

14.4%

price per square foot

\$355

number sold

590

© Copyright 2011-2018 Windermere Real Estate/Mercer Island. Information and statistics derived from Northwest Multiple Listing Service.

Wait there's more! HOMES & STATS ONLINE



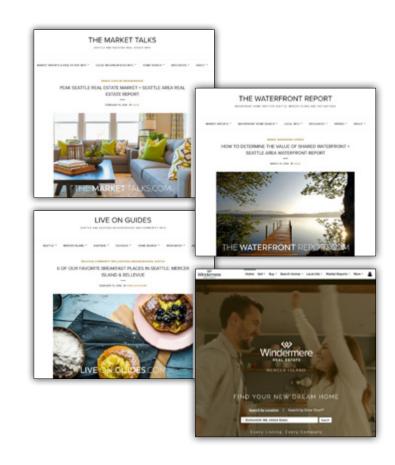
While having a historical perspective like this review is valuable, you may be looking for real-time information on today's real estate market. If so, your search is over!

We publish weekly reports to **TheMarketTalks.com**, providing a summary analysis of what's happening in 16 different micro-markets, including Mercer Island.

Interested in what's happening with waterfront properties? We are too! That's why we analyze waterfront sales each month and post results at *TheWaterfrontReport.com*.

Easily compare neighborhoods on **LiveOnGuides.com** with local info including maps, links and school data.

You can search for every property listed for sale-by any real estate company-on **WindermereMercerIsland.com**



How have these latest market trends affected your home's value?

Stay in the know contact me any time for a complimentary home value analysis.



